



ACBEL POLYTECH INC.









Bel



Agenda

Company Profile

Financial Results

Future Prospect





Company Profile

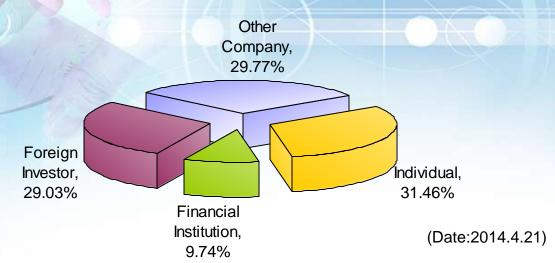




Group Overview



Shareholders



Keep A grade from 2005 and improve to A+ in 2012 for Taiwan listed companies information transparency and disclosure ranking

- Foreign investors holding percentage totaled 29%, increasing 21% in the past two years.
- AcBel's Board of Directors consist of three Independent Directors, strength corporate governance.
- The largest shareholder is Kinpo Electronics Inc., holding 22.5% shares.





History

1981- AcBel were founded in July, named Leadtorn Industrial Inc.

1985- AcBel obtain power supply orders from IBM.

1996- AcBel acquire a business division from Vidar-SMS and change official name to

API Technology Co., Ltd.

1998- AcBel announce new CIS and change English name to AcBel Polytech Inc.

2003- AcBel IPO on Taiwan Stock Exchange (ticker 6282).

2009- AcBel launch intelligence LED street light products.

2010- AcBel and Bloomenergy strategic alliance to launch fuel cell products.

2013- AcBel ship smart grids products to Taipower.

Achievement

 Rank No.7 of PS manufacturers in the world in MTC report from 2009 to 2011 and rise to No.6 from 2012. (OEM/Embedded and Telecom)

• AcBel receive an honor of the Top 1000 Taiwan Manufacturing Companies by CommonWealth Magazine. (2012 ranking 145)





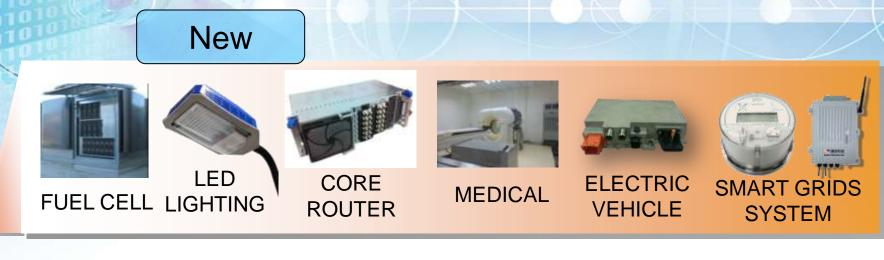
Consumer Power Supply








Industrial Power Supply









Balanced Customers Portfolio

AMWAY ANDREW APPLE ASUS **BLOOM ENERGY** CALCOMP CANON CHT **CISCO** COMPAL DFII EMC FOXCONN **FUJITSU** HITACHI HP IBM JABIL JUNIPER **KINPO**

LENOVO MTI NCR NEC **NOKIA** PACE PEGATRON PHILIPS **QUANTA SCHNEIDER** SHARP SUGON **SUPERMICRO TECHNICOLOR** TOSHIBA **VENTURE VIBO** WINCOR NIXCORF **WISTRON** ZT

*in alphabetic order





Global Logistics



Plant Info (1)







Plant Info (2)



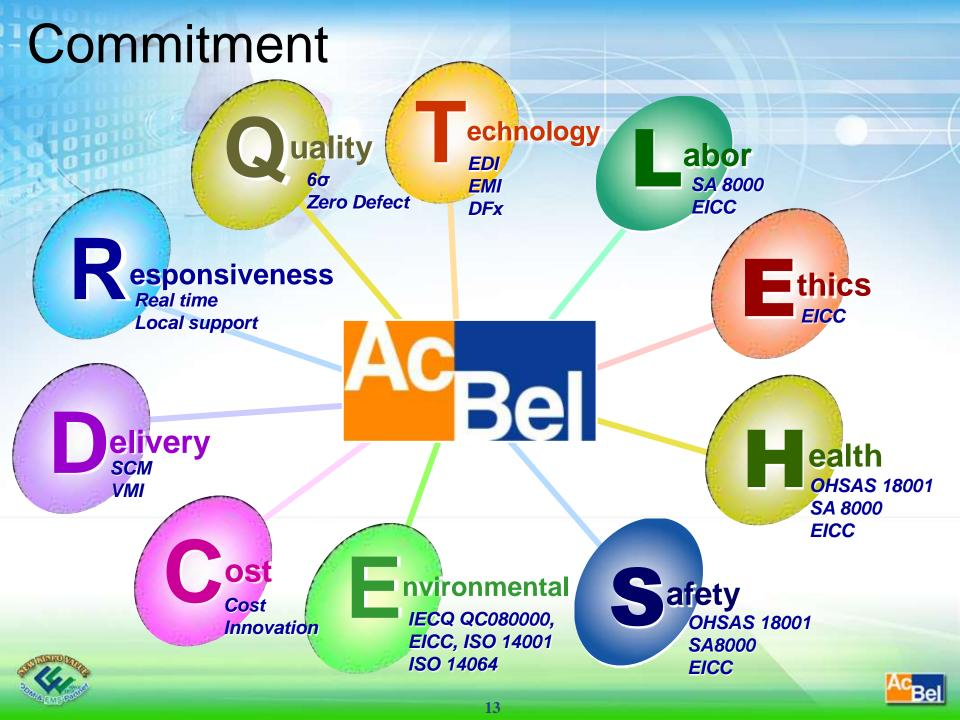
Wuhan,China



Laguna,Philippines







Financial Results

• From 2013, the financial numbers are based on International Financial Reporting Standards (IFRS)

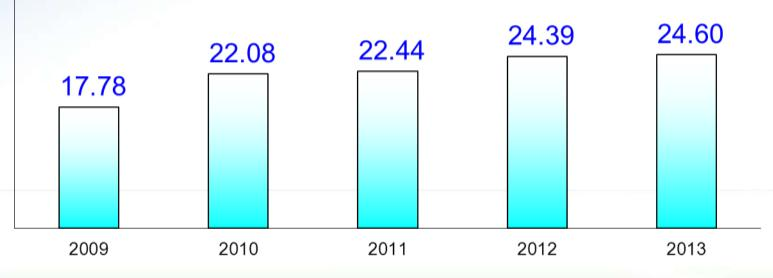




Consolidated Revenue

09~13 CAGR 8.5%

Unit: NT\$ billion & YoY(%)



* 2014Q2: 6.54 billion / QoQ +22.7% / YoY +1.5% 2014H1: 11.86 billion / YoY -2.3%





Net Income After Tax



* 2014Q2: 0.32 billion 2014H1: 0.53 billion





Earnings Per Share



* 2014Q2: NT\$ 0.62 2014H1: NT\$ 1.01



101010

Ac Bel

Dividend Policy



High payout ratio.
High cash yield.
Debt ratio maintain 50% for long time, operating on healthy Balance Sheet.

Dividend Year	2009	2010	2011	2012	2013
Earnings Per Share	2.09	1.94	1.20	2.04	2.42
Cash Dividend Per Share	1.65	1.30	0.70	1.50	1.80
Dividend Payout Ratio	78.95%	67.01%	58.33%	73.53%	74.38%
Yield Rate	6.37%	5.70%	3.69%	6.28%	5.06%

*The price for calculating yield rate is the day before the meeting of Board of Directors in the following year.



Future Prospect





Company Vision

"提供完整的解決方案, 成為尖端環保能源的最佳夥伴"

"Providing total solution to be your leading edge green power partner."






Product Development

- Develop power supply conversion for Fuel Cell continuously.
- Develop high-end power supply for data center server (Efficiency>96%).
- Develop total solution for storage devices (Half Load>94%).
- Develop high efficiency power supply for network communication equipment (Efficiency>96.5%).
- > Develop medical equipment power supply.
- Develop LED lighting indoor/outdoor application (2300~14000lm; T8/Bulb/PAR).
- Develop power supply and charger for electric vehicles.
- Develop energy management systems and combine with PLC technology into the smart grids systems, including medium voltage automation and AMI smart meter and metering system.
- High power battery management in coordination with firmware and software development.





Green Energy



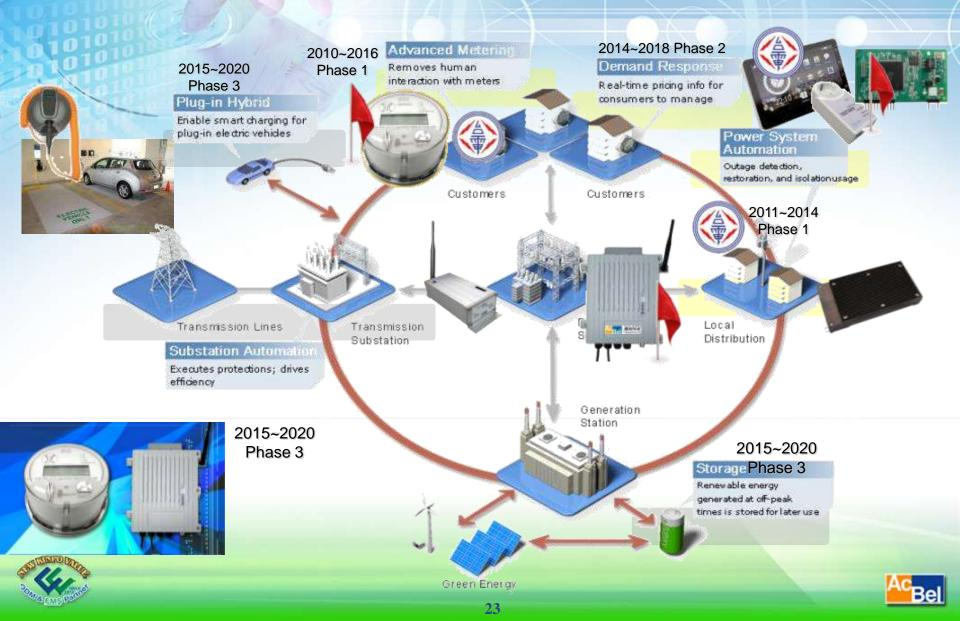






Bel

Smart Grids Strategy



THANK YOU!

ACBEL POLYTECH INC.



